Coronavirus

RESOURCES

PRESS RELEASES | VOLUNTEER | DONATE | VIDEO UPDATES | VIDEO

CORONAVIRUS / MICHIGAN DATA / CORONAVIRUS SYMPTOMS

Coronavirus Symptoms

Michigan Syndromic Surveillance - COVID-19

Syndromic Surveillance System data is obtained from approximately 183 facilities participating in syndromic surveillance (132 Emergency Departments (ED), 51 Urgent Cares) across the State of Michigan. The reporting is based on individuals who present at EDs and may not be representative of the overall population.

DESCRIPTION OF THE QUERY

Coronavirus-like symptoms: This query searches visit free-text (chief complaint, triage notes, and clinical impression) for fever or chills AND cough or shortness of breath or difficulty breathing.

Data Source: Michigan Syndromic Surveillance System and National Syndromic Surveillance Program, Michigan Department of Health and Human Services, Communicable Disease Division, Surveillance and Infectious Disease Epidemiology Section

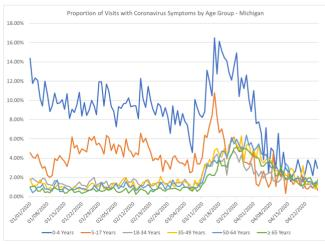
Information is updated weekly.

Note: Recent changes in healthcare seeking behavior, including increasing use of telemedicine and recommendations to limit emergency department (ED) visits to severe illness, as well as changes in ED triage practices and alternative COVID-19 testing sites, are impacting ED visits in Michigan. These changes affect the numbers of people and their reasons for seeking care in the Urgent Care and ED settings.

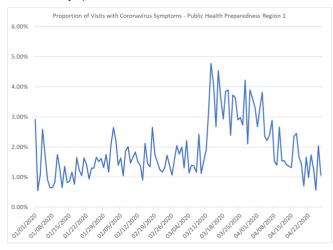
Proportion of Visits with Coronavirus Symptoms by Public Health Preparedness Region

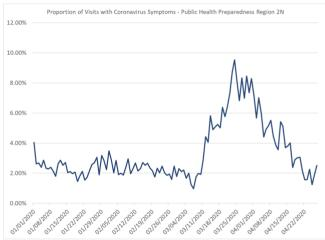
				nealth Prepareuness Region						
Date	Region 1			Region 3	Region 5	Region 6	Region 7	Region 8		
		North	South							
1/1/2020	2.91%	4.05%	3.14%	1.46%	3.68%	4.29%	1.66%	4.93%		
1/2/2020	0.55%	2.61%	2.99%	1.06%	2.71%	3.64%	2.28%	1.63%		
1/3/2020	1.08%	2.68%	2.84%	1.19%	2.89%	3.09%	0.76%	2.66%		
1/4/2020	2.59%	2.40%	2.83%	1.27%	2.86%	3.26%	1.16%	1.69%		
1/5/2020	1.74%	2.86%	2.06%	0.83%	3.03%	3.65%	2.36%	2.10%		
1/6/2020	0.91%	2.33%	2.58%	0.71%	2.49%	3.28%	1.19%	1.85%		
1/7/2020	0.64%	2.29%	2.45%	0.95%	3.74%	3.30%	0.72%	2.25%		
1/8/2020	0.65%	2.40%	2.02%	0.94%	1.53%	2.23%	1.86%	0.96%		
1/9/2020	0.82%	2.12%	1.54%	0.45%	2.18%	2.22%	0.97%	1.18%		
1/10/2020	1.75%	1.81%	1.43%	0.47%	2.07%	2.79%	0.18%	2.08%		
1/11/2020	1.32%	2.63%	2.18%	0.94%	4.46%	3.37%	0.65%	0.98%		
1/12/2020	0.65%	2.86%	1.95%	1.58%	4.36%	3.18%	0.84%	3.27%		
1/13/2020	1.36%	2.54%	2.04%	0.71%	2.45%	2.64%	1.08%	2.74%		
1/14/2020	0.82%	2.72%	1.60%	1.09%	3.74%	2.37%	0.75%	2.61%		
1/15/2020	0.86%	2.05%	1.85%	0.37%	2.87%	2.93%	1.75%	2.63%		
1/16/2020	1.17%	2.10%	1.73%	0.72%	2.92%	2.64%	1.44%	1.33%		
1/17/2020	0.76%	1.97%	1.81%	1.14%	2.29%	2.07%	0.83%	2.73%		
1/18/2020	1.65%	2.07%	1.63%	1.02%	3.39%	3.48%	1.32%	2.22%		
1/19/2020	1.23%	1.45%	2.23%	0.91%	3.18%	3.08%	1.89%	2.99%		
1/20/2020	1.05%	1.82%	2.14%	0.95%	2.73%	3.81%	0.72%	2.09%		
1/21/2020	1.64%	2.12%	2.17%	0.88%	3.41%	3.39%	2.46%	3.22%		
1/22/2020	1.41%	1.55%	1.94%	1.02%	2.56%	2.95%	1.18%	3.98%		
1/23/2020	0.94%	1.73%	2.02%	0.68%	2.90%	3.63%	0.93%	3.52%		
1/24/2020	1.30%	2.18%	1.26%	0.58%	1.82%	3.09%	1.34%	4.31%		
1/25/2020	1.30%	2.57%	2.38%	0.79%	3.77%	3.77%	2.09%	2.90%		

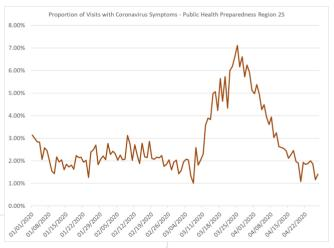


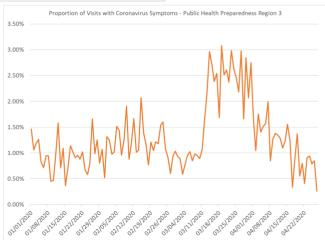


-0/2020		1	1	1			`	
5.	Region	Region	Region	Region	Region	Region	Region	Region
Date	1	l .	l	3	5	6	7	8
1/26/2020	1 ((0)	North	South	1 ((0)	4 000/	2 (40/	1 700/	2 200/
1/26/2020		2.69%	2.48%	1.66%	4.80%		1.76%	3.29%
1/27/2020	1.52%	3.06%	2.69%	0.99%	4.02% 2.94%	3.53%	2.67%	5.57% 2.99%
1/28/2020 1/29/2020	1.62% 1.32%	1.89% 3.18%	1.83% 2.07%	0.80%	3.78%	3.98% 4.19%	1.66%	4.72%
1/30/2020	1.75%		2.21%	1.07%	3.47%	4.19%	1.63%	2.06%
1/31/2020	1.17%		2.05%	0.52%	2.09%	4.38%	2.44%	2.05%
2/1/2020	2.05%	3.49%	2.77%	1.32%	2.27%	3.82%	2.58%	6.15%
2/2/2020	2.65%	2.92%	2.28%	1.24%	3.35%	4.10%	1.75%	1.76%
2/3/2020	2.20%	2.03%	2.43%	0.98%	2.75%	3.08%	2.74%	3.30%
2/4/2020	1.40%	2.84%	2.32%	1.02%	3.98%	3.56%	1.89%	3.60%
2/5/2020	1.64%	1.92%	2.03%	1.52%	2.09%	3.21%	1.90%	2.52%
2/6/2020	1.05%	2.01%	2.25%	1.43%	2.40%	3.40%	1.31%	4.65%
2/7/2020	1.85%	1.87%	2.05%	0.96%	2.66%	3.95%	2.11%	2.21%
2/8/2020	2.01%	2.40%	2.07%	1.25%	3.98%	3.48%	1.97%	2.25%
2/9/2020	1.47%	2.95%	3.13%	1.90%	3.37%	4.89%	3.51%	4.73%
2/10/2020	1.66%	1.97%	2.74%	0.88%	2.28%	3.59%	1.91%	4.27%
2/11/2020	1.83%	2.32%	2.02%	1.17%	2.59%	3.37%	0.55%	4.47%
2/12/2020	1.51%	2.68%	2.71%	1.67%	2.56%	2.68%	2.00%	3.97%
2/13/2020	1.38%	2.15%	2.23%	1.02%	2.41%	2.66%	1.61%	1.38%
2/14/2020		2.30%	1.88%	1.05%	1.64%	2.73%	1.27%	1.82%
2/15/2020		2.72%	2.78%	2.07%	2.79%	3.54%	2.08%	4.68%
2/16/2020	1.45%	2.53%	2.19%	1.39%	3.11%	4.20%	2.12%	4.06%
2/17/2020	1.34%	2.67%	2.14%	1.15%	2.16%	4.88%	2.63%	2.62%
2/18/2020		2.35%	2.86%	0.77%	2.96%	3.48%	3.62%	3.00%
2/19/2020	1.74%	2.16%	2.10%	1.21%	2.98%	2.46%	2.55%	2.90%
2/20/2020	1.50%	1.76%	2.08%	1.05%	1.57%	3.33%	1.93%	1.40%
2/21/2020	1.26%		2.16%	1.22%	1.83%	2.59%	1.47%	1.69%
2/22/2020	1.17%		2.13%	1.18%	3.23%	3.11%	1.66%	2.55%
2/23/2020			2.23%	1.54%	2.89%	4.34%	1.03%	4.44%
2/24/2020	1.73%		1.76%	1.60%	2.34%	2.33%	1.48%	3.15%
2/25/2020	1.40%	1.86%	1.84%	1.07%	2.53%	2.78%		4.05%
2/25/2020 2/26/2020	1.07%	1.93%	2.04%	0.91%	2.58%	2.33%	0.76%	5.18%
2/20/2020 2/27/2020		1.59%	1.59%	0.60%	2.74%	2.85%	1.85%	2.27%
2/27/2020 2/28/2020			1.94%		2.40%		1.23%	
2/28/2020 2/29/2020			2.03%	1.03%	2.42%	3.02%		2.04%
3/1/2020		2.30%	1.43%		3.63%	3.78%		3.75%
		2.10%				2.93%		
3/2/2020		2.10%	1.57%					5.25%
3/3/2020			1.95% 2.07%		3.31%	_	1.55%	5.06%
3/4/2020	1.14%	1.67% 2.00%			3.35%	3.03%	1.57%	3.76%
3/5/2020	1.40%		2.04%		2.38%		1.59%	2.52%
3/6/2020	1.37%	1.26%	1.31%	1.02%	0.82%		1.12%	3.19%
3/7/2020	1.16%		1.01%	0.85%		2.09%	2.21%	0.29%
3/8/2020	2.43%	1.76%	2.59%	0.98%	3.58%		3.05%	7.20%
3/9/2020	1.12%	1.98%	1.81%	0.95%	2.36%		1.41%	3.26%
3/10/2020		1.93%	2.04%	0.89%	2.05%		0.88%	3.35%
3/11/2020		2.87%	2.31%	1.07%	4.38%	3.25%	1.79%	4.00%
3/12/2020		4.43%	3.57%	1.62%	3.86%	3.69%	3.32%	5.42%
3/13/2020			3.88%	2.17%	6.49%	3.65%	3.24%	5.34%
3/14/2020			3.82%		4.72%		5.22%	4.29%
3/15/2020			4.98%		5.45%			3.00%
3/16/2020			5.06%		7.21%			6.09%
3/17/2020					7.16%			4.53%
3/18/2020			5.65%	1.68%	5.99%			3.42%
3/19/2020			4.64%			4.83%		1.75%
3/20/2020			5.73%			4.67%		2.38%
D/21/2020	2.39%	6.40%	4 34%	2.61%	3.85%	3.11%	3.39%	1.63%
3/22/2020				2.37%				1.78%





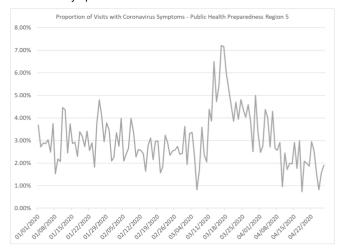


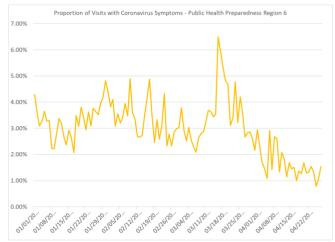


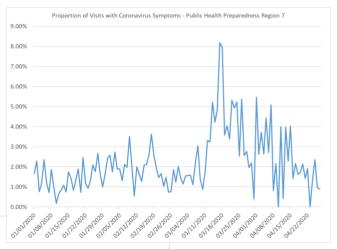
Date	Region							
Date	1	North	South	3	5	6	7	8
3/23/2020	3.63%	8.74%	6.18%	2.98%	3.94%	4.78%	4.93%	5.63%
3/24/2020	2.90%	9.53%	6.62%	2.62%	4.81%	3.22%	5.22%	2.56%
3/25/2020	2.98%	8.04%	7.11%	2.44%	4.36%	4.20%	2.54%	2.66%
3/26/2020	2.73%	6.82%	6.16%	2.18%	4.03%	3.59%	5.38%	0.65%
3/27/2020	4.22%	8.34%	6.60%	2.98%	4.58%	2.67%	2.56%	1.55%
3/28/2020	2.10%	6.98%	5.72%	1.66%	3.81%	2.83%	2.77%	3.68%
3/29/2020	3.89%	8.46%	6.24%	2.85%	2.50%	2.85%	1.96%	3.66%
3/30/2020	3.62%	7.35%	5.92%	2.07%	5.00%	2.62%	2.19%	1.18%
3/31/2020	3.32%	8.29%	5.12%	2.75%	3.36%	2.16%	0.41%	3.11%
4/1/2020	2.68%	7.16%	4.97%	1.64%	2.48%	2.95%	5.46%	1.05%
4/2/2020	3.27%	5.66%	5.38%	1.05%	2.73%	2.28%	2.62%	3.05%
4/3/2020	3.82%	7.02%	4.96%	1.75%	4.37%	1.69%	3.72%	1.14%
4/4/2020	2.35%	6.00%	4.26%	1.40%	3.99%	1.46%	2.63%	0.63%
4/5/2020	2.22%	4.41%	4.48%	1.51%	2.71%	1.08%	4.44%	1.84%
4/6/2020	2.40%	4.90%	3.93%	1.57%	4.29%	2.92%	2.71%	5.44%
4/7/2020	2.89%	5.17%	3.60%	1.99%	2.65%	1.42%	5.08%	3.50%
4/8/2020	1.53%	5.51%	3.94%	0.85%	2.56%	2.68%	0.82%	1.97%
4/9/2020	1.40%	4.45%	3.03%	1.27%	2.91%	2.60%	2.16%	4.70%
4/10/2020	2.66%	3.86%	3.24%	1.38%	0.95%	1.34%	0.00%	1.85%
4/11/2020	1.54%	3.57%	2.63%	1.34%	2.45%	2.08%	4.00%	0.61%
4/12/2020	1.55%	5.43%	2.59%	1.29%	1.72%	1.81%	0.41%	0.72%
4/13/2020	1.41%	5.12%	2.55%	1.10%	1.99%	1.15%	3.96%	1.23%
4/14/2020	1.36%	3.70%	2.44%	1.23%	1.97%	1.69%	2.28%	2.09%
4/15/2020	1.32%	3.82%	2.11%	1.55%	2.91%	1.45%	4.04%	2.56%
4/16/2020	2.35%	4.01%	2.27%	1.25%	1.77%	1.50%	1.42%	0.60%
4/17/2020	2.45%	2.38%	2.45%	0.34%	2.99%	1.00%	2.16%	1.79%
4/18/2020	1.66%	2.91%	1.97%	0.91%	0.73%	1.36%	1.63%	2.67%
4/19/2020	1.46%	3.03%	1.90%	1.37%	2.08%	1.26%	1.72%	1.22%
4/20/2020	0.70%	3.06%	1.08%	0.55%	1.99%	1.68%	2.14%	3.63%
4/21/2020	1.66%	2.19%	1.93%	0.80%	1.85%	1.30%	1.42%	1.78%
4/22/2020	0.99%	1.57%	1.83%	0.41%	2.95%	1.32%	1.91%	0.57%
4/23/2020	1.73%	1.58%	1.89%	0.90%	2.54%	1.54%	0.00%	0.55%
4/24/2020	1.28%	2.25%	2.00%	0.94%	1.53%	1.34%	1.38%	2.63%
4/25/2020	0.57%	1.25%	1.86%	0.79%	0.82%	0.78%	2.35%	2.42%
4/26/2020	2.04%	1.88%	1.17%	0.85%	1.56%	1.07%	0.97%	1.11%
4/27/2020	1.07%	2.52%	1.40%	0.26%	1.90%	1.54%	0.89%	0.00%

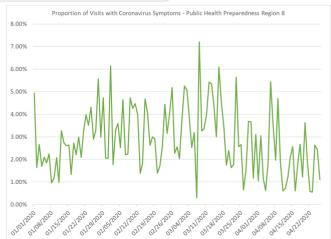
Proportion of Visits with Coronavirus Symptoms by Age Group

			Group			
Date	0-4	5-17	18-34	35-49	50-64	≥ 65
Date	Years	Years	Years	Years	Years	Years
1/1/2020	14.36%	4.56%	1.73%	1.83%	0.94%	1.02%
1/2/2020	11.75%	4.12%	1.90%	1.16%	0.41%	1.04%
1/3/2020	12.32%	3.99%	1.70%	1.15%	0.63%	1.05%
1/4/2020	12.10%	4.41%	1.52%	1.26%	1.00%	0.58%
1/5/2020	10.18%	3.54%	1.44%	1.73%	0.99%	0.59%
1/6/2020	9.41%	2.93%	1.90%	1.30%	1.25%	0.87%
1/7/2020	12.00%	3.14%	1.85%	1.38%	0.79%	0.42%
1/8/2020	10.62%	2.20%	1.28%	0.74%	0.78%	0.50%
1/9/2020	8.85%	2.00%	1.24%	0.96%	0.70%	0.41%
1/10/2020	9.43%	2.20%	1.14%	0.77%	0.59%	0.79%
1/11/2020	10.77%	3.94%	1.69%	0.89%	1.28%	0.96%
1/12/2020	9.68%	3.74%	1.54%	1.22%	1.73%	0.75%
1/13/2020	9.74%	4.26%	1.34%	0.98%	0.53%	0.72%
1/14/2020	10.07%	3.92%	1.33%	1.03%	0.53%	0.79%









20/2020						
Date	0-4	5-17	18-34	35-49	50-64	≥ 65
Date	Years	Years	Years	Years	Years	Years
1/15/2020	9.08%	3.66%	1.22%	0.96%	1.02%	0.36%
1/16/2020	10.69%	3.12%	1.09%	0.79%	0.81%	0.41%
1/17/2020	8.13%	4.07%	1.06%	0.67%	0.67%	0.69%
1/18/2020	9.07%	6.21%	0.79%	0.77%	0.81%	0.73%
1/19/2020	8.74%	5.05%	0.99%	1.09%	0.73%	0.43%
1/20/2020	9.53%	5.34%	1.25%	0.90%	0.83%	0.49%
1/21/2020	10.84%	4.46%	1.51%	0.79%	0.99%	0.58%
1/22/2020	8.37%	4.95%	1.16%	0.89%	0.82%	0.34%
1/23/2020	9.76%	4.81%	1.18%	0.64%	0.84%	0.43%
1/24/2020	8.45%	4.64%	1.02%	0.84%	0.69%	0.53%
1/25/2020	8.98%	6.16%	1.53%	1.15%	0.67%	0.65%
1/26/2020	9.99%	5.83%	1.75%	1.40%	0.70%	0.78%
1/27/2020	9.44%	6.26%	2.00%	1.32%	1.17%	0.79%
1/28/2020	8.50%	5.39%	1.13%	0.95%	0.88%	0.53%
1/29/2020	11.91%	5.54%	1.36%	1.12%	0.61%	0.69%
1/30/2020	11.93%	5.13%	1.51%	1.37%	1.44%	0.56%
1/31/2020	9.42%	4.41%	1.35%	0.81%	1.03%	0.61%
2/1/2020	11.70%	6.35%	1.61%	1.04%	0.85%	0.80%
2/2/2020	10.99%	6.17%	1.02%	0.69%	1.00%	0.64%
2/3/2020	9.36%	4.79%	1.35%	1.01%	0.74%	0.89%
2/4/2020	8.86%	5.47%	1.34%	1.44%	1.05%	0.95%
2/5/2020	7.25%	4.47%	1.21%	1.12%	1.42%	0.57%
2/6/2020	9.35%	5.38%	1.16%	1.13%	0.84%	0.43%
2/7/2020	9.17%	5.14%	1.11%	1.55%	1.07%	0.49%
2/8/2020	9.65%	4.12%	1.48%	1.88%	0.98%	0.65%
2/9/2020	9.72%	6.01%	1.91%	1.98%	1.57%	0.88%
2/10/2020		4.90%	1.50%	1.29%	1.05%	0.37%
2/11/2020	9.34%	4.67%	1.50%	0.96%	0.93%	0.60%
2/12/2020	9.44%	4.13%	1.84%	1.59%	1.20%	0.87%
2/13/2020	9.45%	4.57%	1.73%	0.73%	0.63%	0.23%
2/14/2020		4.34%	1.28%	0.99%	0.79%	0.54%
2/15/2020		6.58%	1.15%	1.14%	1.13%	0.81%
2/16/2020		5.64%	1.15%	1.51%	0.90%	0.70%
2/17/2020	9.28%	6.06%	1.66%	1.58%	1.06%	0.57%
2/18/2020		5.27%	1.76%	1.51%	1.26%	0.25%
2/19/2020		4.60%	1.22%	0.99%	0.94%	0.67%
2/20/2020	9.07%	3.72%	1.12%	1.39%	0.70%	0.51%
2/21/2020	8.48%	4.00%	1.33%	1.37%	0.73%	0.70%
2/21/2020	9.67%	3.81%	1.50%	0.87%	0.80%	0.70%
2/23/2020	9.42%	4.31%	1.29%	2.12%	1.50%	0.92%
2/24/2020	8.32%	2.61%	1.56%	1.57%	1.25%	0.67%
2/25/2020	9.24%	3.77%	1.33%	1.27%	0.74%	0.57%
2/26/2020	8.29%	3.42%	1.37%	1.34%	1.24%	0.78%
				1.67%		i
2/27/2020	6.56%	2.85%	1.50%		0.93%	0.82%
2/28/2020	9.43%	4.05%	1.33%	1.15%	1.74%	0.84%
2/29/2020	7.49%	4.26%	1.40%	1.04%	1.27%	0.89%
3/1/2020	8.93%	3.73%	1.45%	1.85%	1.05%	0.77%
3/2/2020	7.37%	3.49%	1.44%	1.43%	1.11%	0.63%
3/3/2020	8.64%	3.50%	1.46%	1.57%	1.39%	0.92%
3/4/2020	7.82%	3.22%	1.82%	1.55%	0.95%	0.97%
3/5/2020	7.43%	3.82%	1.45%	1.38%	0.98%	0.99%
3/6/2020	5.72%	2.47%	0.83%	1.28%	0.87%	0.72%
3/7/2020	4.57%	2.63%	0.85%	0.63%	1.00%	0.56%
3/8/2020	10.10%	4.51%	1.45%	1.71%	0.92%	0.96%
3/9/2020	9.26%	3.43%	1.41%	1.13%	0.94%	0.55%
3/10/2020	8.52%	3.40%	1.03%	1.67%	1.36%	0.75%
3/11/2020	8.22%	4.06%	2.39%	2.19%	1.44%	1.24%
3/12/2020	8.83%	6.37%	3.11%	3.36%	2.28%	1.53%

Data	0-4	5-17	18-34	35-49	50-64	≥ 65
Date	Years	Years	Years	Years	Years	Years
3/13/2020	13.13%	6.14%	3.48%	2.95%	3.28%	2.11%
3/14/2020	11.91%	7.40%	3.16%	3.86%	3.17%	2.36%
3/15/2020	10.47%	8.40%	3.19%	3.42%	3.58%	2.22%
3/16/2020	16.50%	10.78%	4.08%	4.81%	3.77%	2.22%
3/17/2020	12.75%	8.30%	4.41%	5.00%	3.46%	2.74%
3/18/2020	16.15%	6.63%	3.81%	4.37%	4.02%	3.85%
3/19/2020	15.13%	7.04%	3.62%	4.13%	4.72%	3.18%
3/20/2020	14.45%	5.85%	3.97%	4.99%	4.69%	3.24%
3/21/2020	14.11%	3.92%	2.24%	4.22%	4.11%	3.07%
3/22/2020	12.85%	5.35%	3.97%	5.05%	4.72%	3.86%
3/23/2020	12.12%	5.74%	4.44%	6.15%	6.15%	4.37%
3/24/2020	13.57%	6.18%	4.72%	6.07%	5.47%	5.03%
3/25/2020	14.94%	5.22%	4.31%	5.41%	5.95%	5.13%
3/26/2020	10.40%	4.67%	3.59%	5.01%	5.36%	4.67%
3/27/2020	12.35%	5.15%	4.33%	6.30%	4.99%	4.72%
3/28/2020	11.24%	3.57%	3.16%	3.57%	5.13%	4.98%
3/29/2020	12.64%	3.56%	2.70%	5.35%	6.37%	4.97%
3/30/2020	10.11%	3.35%	2.97%	5.53%	5.33%	4.68%
3/31/2020	8.83%	3.77%	3.49%	4.32%	5.61%	4.43%
4/1/2020	11.03%	4.64%	2.36%	4.92%	4.78%	4.18%
4/2/2020	7.58%	1.30%	2.66%	3.93%	5.04%	4.13%
4/3/2020	7.79%	1.13%	2.10%	5.45%	5.49%	3.98%
4/4/2020	6.59%	1.90%	2.63%	3.78%	4.52%	3.19%
4/5/2020	3.83%	2.67%	1.93%	3.49%	4.23%	3.16%
4/6/2020	7.17%	1.73%	2.33%	3.84%	4.40%	3.48%
4/7/2020	2.52%	0.97%	2.42%	4.00%	3.56%	3.62%
4/8/2020	5.06%	1.52%	2.55%	3.73%	3.02%	3.52%
4/9/2020	4.74%	4.55%	1.65%	3.11%	3.01%	3.09%
4/10/2020	2.93%	1.06%	1.57%	2.70%	3.24%	2.16%
4/11/2020	6.58%	2.67%	1.53%	2.61%	2.69%	2.16%
4/12/2020	2.27%	2.06%	1.79%	2.39%	2.61%	3.13%
4/13/2020	4.62%	2.57%	2.40%	2.68%	2.22%	2.22%
4/14/2020	2.94%	0.34%	1.72%	2.18%	3.43%	1.91%
4/15/2020	2.60%	2.49%	2.06%	2.23%	3.14%	1.78%
4/16/2020	1.56%	1.83%	1.77%	2.96%	1.99%	2.31%
4/17/2020	2.34%	1.25%	1.70%	2.81%	1.66%	1.73%
4/18/2020	2.66%	1.59%	1.53%	1.56%	1.88%	1.70%
4/19/2020	3.85%	2.07%	2.14%	1.66%	1.90%	1.39%
4/20/2020	2.83%	1.12%	1.59%	1.89%	1.84%	1.16%
4/21/2020	1.63%	2.01%	0.86%	3.22%	1.54%	1.16%
4/22/2020	2.60%	0.89%	1.27%	1.24%	1.97%	1.49%
4/23/2020	3.80%	0.78%	1.27%	1.41%	1.55%	1.88%
4/24/2020	3.30%	1.09%	1.34%	1.55%	1.59%	1.96%
4/25/2020	2.19%	0.90%	0.86%	1.32%	1.27%	1.46%
4/26/2020	3.82%	1.48%	1.56%	0.79%	1.46%	1.03%
4/27/2020	2.94%	0.68%	1.29%	1.29%	1.43%	1.73%

Proportion of Visits with Coronavirus Symptoms

Date	Michigan
1/1/2020	3.33%
1/2/2020	2.47%
1/3/2020	2.39%
1/4/2020	2.52%
1/5/2020	2.43%
1/6/2020	2.17%
1/7/2020	2.25%

Date	Michigan
1/8/2020	1.78%
1/9/2020	1.57%
1/10/2020	1.65%
1/11/2020	2.41%
1/12/2020	2.40%
1/13/2020	2.00%
1/14/2020	1.98%
1/15/2020	1.87%
1/16/2020	1.84%
1/17/2020	1.72%
1/18/2020	2.15%
1/19/2020	2.08%
1/20/2020	2.09%
1/21/2020	2.28%
1/22/2020	1.93%
1/23/2020	2.02%
1/24/2020	1.78%
1/25/2020	2.44%
1/26/2020	2.75%
1/27/2020	2.71%
1/28/2020	2.18%
1/29/2020	2.52%
1/30/2020	2.59%
1/31/2020	2.13%
2/1/2020	2.82%
2/2/2020	2.65%
2/3/2020	2.26%
2/4/2020	2.47%
2/5/2020	2.08%
2/6/2020	2.19%
2/7/2020	2.19%
2/8/2020	2.43%
2/9/2020	3.13%
2/10/2020	2.30%
2/11/2020	2.18%
2/12/2020	2.41%
2/13/2020	1.98%
2/14/2020	1.82%
2/15/2020	2.75%
2/16/2020	2.54%
2/17/2020	2.42%
2/18/2020	2.55%
2/19/2020	2.11%
2/20/2020	
2/21/2020	1.95%
2/22/2020	2.14%
2/23/2020 2/24/2020	2.50% 1.95%
2/25/2020	1.92%
	1.89%
2/26/2020 2/27/2020	1.89%
2/28/2020	2.13%
2/28/2020	2.13%
3/1/2020	2.04%
3/2/2020	1.87%
3/3/2020	2.10%
3/4/2020	2.03%
3/5/2020	1.93%
3/6/2020	1.42%
31 01 2020	1.7270

Date	Michigan
3/7/2020	1.28%
3/8/2020	2.47%
3/9/2020	1.89%
3/10/2020	1.94%
3/11/2020	2.56%
3/12/2020	3.47%
3/13/2020	3.99%
3/14/2020	4.20%
3/15/2020	4.21%
3/16/2020	5.09%
3/17/2020	4.80%
3/18/2020	4.83%
3/19/2020	4.72%
3/20/2020	4.81%
3/21/2020	4.04%
3/22/2020	5.02%
3/23/2020	5.63%
3/24/2020	5.72%
3/25/2020	5.59%
3/26/2020	4.86%
3/27/2020	5.34%
3/28/2020	4.44%
3/28/2020	5.07%
3/30/2020	4.79%
3/31/2020	4.79%
4/1/2020	
4/1/2020	4.30% 3.91%
	4.22%
4/3/2020	
4/4/2020 4/5/2020	3.56% 3.20%
4/5/2020	
0. = = = =	3.57%
4/7/2020	3.25%
4/8/2020	3.16%
4/9/2020	2.85%
4/10/2020	2.38%
4/11/2020	2.44%
4/12/2020	2.46%
4/13/2020	2.47%
4/14/2020	2.23%
4/15/2020	2.31%
4/16/2020	2.22%
4/17/2020	1.95%
4/18/2020	1.75%
4/19/2020	1.88%
4/20/2020	1.63%
4/21/2020	1.66%
4/22/2020	1.50%
4/23/2020	1.59%
4/24/2020	1.66%
4/25/2020	1.23%
4/26/2020	1.35%
4/27/2020	1.45%



MICHIGAN.GOV HOME ADA MICHIGAN NEWS POLICIES