Coronavirus



CORONAVIRUS / MICHIGAN DATA / CORONAVIRUS SYMPTOMS

Coronavirus Symptoms

Michigan Syndromic Surveillance - COVID-19

Syndromic Surveillance System data is obtained from approximately 183 facilities participating in syndromic surveillance (132 Emergency Departments (ED), 51 Urgent Cares) across the State of Michigan. The reporting is based on individuals who present at EDs and may not be representative of the overall population.

DESCRIPTION OF THE QUERY

Coronavirus-like symptoms: This query searches visit free-text (chief complaint, triage notes, and clinical impression) for fever or chills AND cough or shortness of breath or difficulty breathing.

Data Source: Michigan Syndromic Surveillance System and National Syndromic Surveillance Program, Michigan Department of Health and Human Services, Communicable Disease Division, Surveillance and Infectious Disease Epidemiology Section

Information is updated daily.

Note: Recent changes in healthcare seeking behavior, including increasing use of telemedicine and recommendations to limit emergency department (ED) visits to severe illness, as well as changes in ED triage practices and alternative COVID-19 testing sites, are impacting ED visits in Michigan. These changes affect the numbers of people and their reasons for seeking care in the Urgent Care and ED settings.

Data reported may change as visit information is received.

Proportion of Visits with Coronavirus Symptoms by Public Health Preparedness Region

Date	1	2N	2 S	3	5	6	7	8
1/1/2020	2.70%	3.90%	3.08%	1.46%	3.56%	4.29%	1.66%	3.69%
1/2/2020	0.49%	2.42%	2.92%	1.06%	2.65%	3.45%	2.13%	1.63%
1/3/2020	1.08%	2.53%	2.59%	1.15%	2.82%	2.96%	0.76%	2.66%
1/4/2020	2.59%	2.24%	2.76%	1.21%	2.80%	3.19%	1.16%	1.45%
1/5/2020	1.66%	2.66%	2.02%	0.77%	2.84%	3.54%	2.36%	1.80%
1/6/2020	0.84%	2.33%	2.45%	0.71%	2.23%	3.11%	1.19%	1.85%
1/7/2020	0.64%	2.04%	2.25%	0.95%	3.49%	3.08%	0.72%	2.25%
1/8/2020	0.65%	2.16%	1.88%	0.85%	1.53%	2.11%	1.86%	0.96%
1/9/2020	0.82%	1.81%	1.52%	0.45%	2.04%	2.22%	0.77%	1.18%

0/22/2020				TOTIQVII GO TOTO	naviras Cymptor	110		
1/10/2020	1.52%	1.70%	1.34%	0.47%	2.00%	2.55%	0.18%	1.82%
1/11/2020	1.21%	2.55%	2.03%	0.86%	4.13%	3.08%	0.65%	0.65%
1/12/2020	0.65%	2.59%	1.87%	1.58%	4.06%	3.00%	0.84%	2.98%
1/13/2020	1.35%	2.25%	1.93%	0.71%	2.26%	2.61%	1.08%	2.74%
1/14/2020	0.82%	2.51%	1.58%	1.09%	3.59%	2.13%	0.75%	2.61%
1/15/2020	0.85%	1.88%	1.80%	0.37%	2.59%	2.89%	1.75%	2.63%
1/16/2020	0.93%	1.99%	1.70%	0.72%	2.77%	2.43%	1.23%	1.33%
1/17/2020	0.68%	1.71%	1.73%	1.04%	2.06%	2.03%	0.62%	2.73%
1/18/2020	1.64%	1.89%	1.53%	1.02%	3.39%	3.29%	1.32%	2.22%
1/19/2020	1.14%	1.37%	2.04%	0.91%	3.18%	3.03%	1.89%	2.99%
1/20/2020	1.05%	1.72%	2.07%	0.91%	2.66%	3.65%	0.54%	2.09%
1/21/2020	1.56%	1.95%	2.10%	0.88%	3.34%	3.32%	2.23%	3.22%
1/22/2020	1.48%	1.48%	1.84%	1.02%	2.41%	2.95%	1.18%	3.36%
1/23/2020	0.93%	1.70%	1.90%	0.68%	2.62%	3.50%	0.93%	3.52%
1/24/2020	1.13%	2.06%	1.20%	0.58%	1.75%	2.89%	1.34%	4.02%
1/25/2020	1.46%	2.25%	2.21%	0.79%	3.66%	3.60%	2.09%	2.90%
1/26/2020	1.92%	2.61%	2.89%	1.54%	4.78%	4.72%	1.76%	3.29%
1/27/2020	1.49%	2.99%	2.66%	0.94%	3.86%	4.18%	2.33%	5.57%
1/28/2020	1.99%	1.84%	2.11%	1.07%	2.85%	4.54%	1.65%	2.99%
1/29/2020	1.71%	2.99%	2.26%	0.80%	3.61%	4.31%	1.00%	4.46%
1/30/2020	1.92%	2.60%	2.22%	1.02%	3.24%	4.96%	1.45%	2.06%
1/31/2020	2.09%	2.32%	2.25%	0.52%	2.15%	4.44%	2.25%	2.06%
2/1/2020	2.08%	3.20%	2.82%	1.31%	2.25%	4.58%	2.57%	5.59%
2/2/2020	2.86%	2.80%	2.48%	1.18%	3.19%	4.68%	1.74%	1.76%
2/3/2020	2.56%	1.87%	2.69%	0.97%	2.65%	3.63%	2.21%	3.04%
2/4/2020	2.05%	2.70%	2.36%	1.09%	3.83%	3.78%	1.69%	3.08%
2/5/2020	1.91%	1.76%	2.17%	1.51%	2.08%	3.72%	1.51%	2.52%
2/6/2020	1.46%	1.98%	2.37%	1.34%	2.17%	3.65%	1.12%	4.64%
2/7/2020	2.06%	1.81%	2.14%	0.95%	2.65%	4.16%	2.09%	1.97%
2/8/2020	1.89%	2.20%	2.41%	1.19%	4.03%	3.68%	1.56%	2.25%
2/9/2020	1.52%	2.86%	3.61%	1.66%	3.20%	5.05%	3.30%	4.75%
2/10/2020	2.11%	1.92%	2.79%	0.87%	2.45%	3.87%	1.91%	4.26%
2/11/2020	1.99%	2.38%	2.34%	1.08%	2.52%	4.08%	0.72%	4.19%
2/12/2020	1.52%	2.65%	2.57%	1.56%	2.54%	3.23%	2.17%	3.97%
2/13/2020	1.77%	2.16%	2.11%	0.96%	2.17%	3.03%	1.60%	1.38%
2/14/2020	1.23%	2.24%	2.15%	0.99%	1.71%	3.26%	1.27%	1.82%
2/15/2020	2.17%	2.62%	2.92%	2.06%	2.77%	3.62%	2.07%	4.68%
2/16/2020	1.53%	2.63%	2.58%	1.43%	3.02%	4.25%	1.95%	3.80%
2/17/2020	1.53%	2.44%	2.27%	1.14%	2.21%	4.77%	2.61%	2.62%
2/18/2020	2.27%	2.44%	2.82%	0.76%	2.87%	3.51%	3.60%	2.70%
2/19/2020	1.91%	2.21%	2.31%	1.20%	2.96%	2.78%	2.54%	2.90%
2/20/2020	1.64%	1.70%	2.04%	1.04%	1.42%	3.54%	1.72%	1.40%
2/21/2020	1.53%	2.55%	2.11%	1.21%	1.96%	2.54%	1.47%	1.69%

					, ,			
2/22/2020	1.37%	2.01%	2.42%	1.22%	3.44%	3.25%	1.65%	2.55%
2/23/2020	1.61%	2.51%	2.56%	1.52%	2.80%	3.94%	1.02%	4.44%
2/24/2020	1.91%	1.95%	1.88%	1.55%	2.39%	2.79%	1.31%	2.92%
2/25/2020	1.31%	1.72%	1.82%	1.07%	2.53%	2.73%	0.73%	4.05%
2/26/2020	1.06%	1.70%	2.01%	0.86%	2.41%	2.25%	0.57%	4.57%
2/27/2020	1.45%	1.51%	1.57%	0.55%	2.66%	2.77%	1.64%	2.27%
2/28/2020	1.96%	2.29%	1.94%	0.93%	2.24%	2.95%	1.23%	2.55%
2/29/2020	1.76%	1.71%	1.95%	1.03%	2.35%	2.94%	2.02%	2.04%
3/1/2020	1.86%	2.27%	1.37%	0.93%	3.62%	3.70%	1.43%	3.48%
3/2/2020	1.25%	1.97%	1.48%	0.89%	1.94%	2.86%	1.15%	5.25%
3/3/2020	1.95%	2.21%	1.88%	0.59%	3.17%	2.40%	1.73%	4.46%
3/4/2020	1.07%	1.67%	2.05%	0.78%	3.13%	2.95%	1.57%	3.18%
3/5/2020	1.33%	1.96%	1.97%	0.95%	2.38%	2.43%	1.58%	2.52%
3/6/2020	1.58%	1.44%	1.47%	0.97%	1.12%	2.68%	1.30%	3.83%
3/7/2020	1.23%	1.35%	1.71%	0.84%	2.19%	2.68%	2.21%	1.18%
3/8/2020	2.43%	1.76%	2.59%	0.98%	3.58%	2.63%	3.05%	7.20%
3/9/2020	1.12%	1.98%	1.83%	0.95%	2.42%	2.80%	1.40%	3.28%
3/10/2020	1.52%	1.97%	2.03%	0.89%	2.05%	2.87%	0.87%	3.35%
3/11/2020	1.90%	2.87%	2.30%	1.07%	4.45%	3.24%	1.79%	4.00%
3/12/2020	3.11%	4.43%	3.56%	1.62%	3.85%	3.72%	3.30%	5.42%
3/13/2020	4.77%	4.05%	3.88%	2.16%	6.48%	3.64%	3.22%	5.33%
3/14/2020	4.09%	5.81%	3.83%	2.96%	4.81%	3.48%	5.40%	4.28%
3/15/2020	2.68%	4.89%	4.98%	2.69%	5.46%	3.54%	4.20%	3.00%
3/16/2020	4.53%	5.07%	5.06%	2.39%	7.21%	6.49%	5.05%	6.09%
3/17/2020	3.61%	5.20%	4.26%	2.54%	7.16%	5.92%	8.09%	4.53%
3/18/2020	2.93%	5.05%	5.63%	1.68%	6.07%	5.24%	8.08%	3.42%
3/19/2020	3.85%	6.37%	4.64%	3.07%	5.31%	4.83%	3.57%	1.75%
3/20/2020	3.90%	5.76%	5.72%	2.51%	4.59%	4.66%	4.04%	2.39%
3/21/2020	2.39%	6.44%	4.31%	2.61%	3.85%	3.11%	3.38%	1.63%
3/22/2020	3.73%	7.30%	5.98%	2.37%	4.70%	3.40%	5.32%	1.78%
3/23/2020	3.63%	8.74%	6.18%	2.98%	3.94%	4.77%	4.93%	5.63%
3/24/2020	2.90%	9.47%	6.65%	2.62%	4.81%	3.23%	5.19%	2.56%
3/25/2020	2.98%	7.98%	7.14%	2.44%	4.37%	4.19%	2.52%	2.66%
3/26/2020	2.73%	6.92%	6.12%	2.18%	4.03%	3.59%	5.30%	0.65%
3/27/2020	4.21%	8.28%	6.64%	2.97%	4.58%	2.66%	2.93%	1.55%
3/28/2020	2.10%	7.06%	5.67%	1.66%	3.81%	2.83%	2.72%	3.68%
3/29/2020	3.90%	8.46%	6.23%	2.85%	2.50%	2.85%	1.95%	3.66%
3/30/2020	3.62%	7.30%	5.95%	2.07%	5.00%	2.62%	2.15%	1.18%
3/31/2020	3.32%	8.24%	5.15%	2.75%	3.36%	2.16%	0.40%	3.11%
4/1/2020	2.52%	7.23%	4.96%	1.64%	2.48%	2.94%	5.65%	1.04%
4/2/2020	3.24%	5.60%	5.38%	1.15%	2.73%	2.28%	2.99%	3.05%
							3.69%	
4/3/2020	3.81%	7.00%	4.97%	1.75%	4.37%	1.69%	5.0570	1.14%

0/22/2020			00	ionaviido Coio	navirus Cympton	110		
4/5/2020	2.22%	4.40%	4.49%	1.51%	2.71%	1.08%	4.41%	1.84%
4/6/2020	2.40%	4.91%	3.92%	1.57%	4.30%	2.91%	3.08%	5.44%
4/7/2020	2.89%	5.23%	3.56%	1.99%	2.65%	1.42%	5.00%	3.50%
4/8/2020	1.39%	5.51%	3.99%	0.85%	2.56%	2.68%	1.20%	1.97%
4/9/2020	1.40%	4.47%	3.02%	1.27%	2.91%	2.59%	2.13%	4.70%
4/10/2020	2.67%	3.87%	3.24%	1.38%	0.95%	1.33%	0.00%	1.85%
4/11/2020	1.54%	3.57%	2.63%	1.34%	2.44%	2.08%	4.72%	0.61%
4/12/2020	1.54%	5.51%	2.53%	1.29%	1.72%	1.81%	0.41%	0.72%
4/13/2020	1.41%	5.12%	2.60%	1.10%	1.99%	1.15%	3.93%	1.23%
4/14/2020	1.36%	3.62%	2.50%	1.23%	1.97%	1.69%	2.25%	2.09%
4/15/2020	1.32%	3.84%	2.10%	1.55%	2.91%	1.45%	4.00%	2.56%
4/16/2020	2.35%	4.01%	2.27%	1.25%	1.75%	1.50%	1.39%	0.60%
4/17/2020	2.43%	2.46%	2.40%	0.34%	2.84%	1.00%	2.15%	1.79%
4/18/2020	1.66%	2.99%	1.92%	0.91%	0.73%	1.36%	2.00%	2.67%
4/19/2020	1.46%	3.02%	1.90%	1.36%	2.08%	1.26%	1.68%	1.22%
4/20/2020	0.70%	3.06%	1.08%	0.55%	1.99%	1.68%	2.11%	3.63%
4/21/2020	1.66%	2.19%	1.93%	0.80%	1.85%	1.30%	1.38%	1.78%
4/22/2020	0.98%	1.57%	1.84%	0.41%	2.95%	1.32%	1.68%	0.57%
4/23/2020	1.73%	1.57%	1.89%	0.90%	2.54%	1.54%	0.00%	0.55%
4/24/2020	1.27%	2.26%	2.00%	0.94%	1.52%	1.40%	1.44%	2.63%
4/25/2020	0.57%	1.25%	1.86%	0.79%	0.82%	0.78%	2.42%	2.42%
4/26/2020	2.04%	1.88%	1.16%	0.85%	1.56%	1.06%	1.04%	1.11%
4/27/2020	1.07%	2.51%	1.40%	0.26%	2.02%	1.53%	1.15%	0.00%
4/28/2020	0.77%	1.70%	1.42%	0.27%	2.40%	1.43%	2.14%	0.51%
4/29/2020	1.83%	1.56%	0.87%	0.30%	1.78%	1.74%	1.15%	1.90%
4/30/2020	0.74%	1.61%	1.45%	0.18%	1.82%	0.87%	0.00%	0.50%
5/1/2020	1.45%	1.32%	1.17%	0.48%	1.26%	0.90%	2.14%	1.04%
5/2/2020	1.56%	1.60%	1.47%	0.43%	1.23%	0.81%	0.72%	0.45%
5/3/2020	0.93%	1.48%	1.16%	0.80%	1.38%	1.29%	0.00%	1.11%
5/4/2020	1.45%	1.27%	1.05%	0.50%	0.57%	1.48%	0.68%	1.58%
5/5/2020	0.97%	1.13%	1.03%	0.43%	1.85%	0.77%	2.33%	0.00%
5/6/2020	0.47%	1.32%	0.93%	0.18%	1.91%	0.92%	0.70%	1.18%
5/7/2020	0.67%	1.03%	0.72%	0.34%	1.71%	1.15%	0.00%	0.47%
5/8/2020	0.37%	0.91%	1.21%	0.45%	0.73%	1.23%	1.47%	1.83%
5/9/2020	0.27%	1.11%	1.00%	0.23%	1.75%	0.96%	0.00%	0.00%
5/10/2020	0.43%	1.45%	0.97%	0.75%	1.07%	1.31%	2.86%	1.72%
5/11/2020	0.85%	1.17%	1.04%	0.32%	1.13%	1.23%	1.30%	1.87%
5/12/2020	0.45%	1.21%	1.17%	0.48%	0.73%	1.11%	0.97%	0.97%
5/13/2020	0.99%	0.54%	0.79%	0.65%	1.06%	1.08%	1.81%	0.55%
5/14/2020	0.62%	0.92%	0.83%	0.88%	1.18%	0.90%	1.05%	0.00%
5/15/2020	0.75%	0.62%	0.93%	0.33%	0.78%	0.32%	0.86%	0.44%
5/16/2020	0.86%	1.23%	0.58%	0.11%	1.14%	0.93%	1.33%	0.92%
5/17/2020	1.02%	1.53%	1.12%	0.42%	0.95%	1.10%	1.21%	0.54%

0/22/2020			Co	Ionavirus - Coro	navirus Sympton	115		
5/18/2020	0.76%	0.73%	0.58%	0.28%	1.03%	0.97%	0.59%	1.68%
5/19/2020	1.20%	0.89%	0.98%	0.22%	1.41%	0.95%	0.85%	0.00%
5/20/2020	0.51%	0.58%	0.80%	0.30%	0.74%	0.94%	0.28%	0.00%
5/21/2020	1.44%	0.59%	0.74%	0.45%	0.76%	0.78%	0.52%	0.45%
5/22/2020	0.78%	0.73%	0.78%	0.14%	0.72%	0.85%	0.55%	0.40%
5/23/2020	0.64%	0.64%	0.62%	0.45%	0.71%	0.73%	0.84%	1.16%
5/24/2020	0.41%	0.66%	0.72%	0.09%	0.80%	0.77%	0.54%	0.00%
5/25/2020	0.52%	0.83%	0.47%	0.24%	0.78%	0.76%	0.58%	1.47%
5/26/2020	0.70%	0.54%	0.54%	0.18%	0.47%	0.57%	1.12%	1.08%
5/27/2020	0.59%	0.73%	0.58%	0.26%	0.58%	0.56%	1.25%	1.23%
5/28/2020	1.18%	0.86%	0.79%	0.19%	0.87%	0.55%	0.56%	0.41%
5/29/2020	0.91%	0.50%	0.47%	0.14%	0.29%	0.45%	0.74%	0.42%
5/30/2020	0.44%	0.91%	0.32%	0.00%	0.20%	0.71%	0.85%	0.00%
5/31/2020	0.53%	0.45%	0.31%	0.18%	0.76%	0.52%	0.57%	0.81%
6/1/2020	0.39%	0.44%	0.26%	0.13%	0.99%	0.53%	0.00%	0.76%
6/2/2020	0.58%	0.76%	0.92%	0.07%	0.68%	0.62%	0.51%	0.40%
6/3/2020	0.29%	0.40%	0.45%	0.32%	0.67%	0.73%	0.00%	0.87%
6/4/2020	0.48%	0.57%	0.56%	0.18%	0.92%	0.33%	0.76%	1.05%
6/5/2020	0.85%	0.57%	0.54%	0.06%	0.46%	0.33%	0.28%	1.07%
6/6/2020	0.52%	0.38%	0.49%	0.16%	0.58%	0.54%	0.26%	0.44%
6/7/2020	0.29%	0.42%	0.38%	0.00%	0.28%	0.37%	1.07%	0.74%
6/8/2020	0.25%	0.63%	0.41%	0.23%	0.74%	0.49%	0.00%	1.03%
6/9/2020	0.74%	0.97%	0.27%	0.26%	0.61%	0.53%	0.26%	0.00%
6/10/2020	0.55%	0.47%	0.13%	0.12%	0.64%	0.22%	0.25%	1.91%
6/11/2020	0.61%	0.40%	0.46%	0.23%	0.75%	0.43%	0.26%	0.39%
6/12/2020	0.84%	0.53%	0.80%	0.07%	0.70%	0.25%	0.54%	0.37%
6/13/2020	0.46%	0.54%	0.40%	0.17%	0.75%	0.52%	0.26%	0.00%
6/14/2020	0.09%	0.76%	0.34%	0.00%	1.04%	0.64%	0.79%	0.00%
6/15/2020	0.17%	0.39%	0.49%	0.23%	1.09%	0.42%	0.44%	0.70%
6/16/2020	0.08%	0.45%	0.48%	0.39%	0.73%	0.30%	0.48%	0.68%
6/17/2020	0.17%	0.50%	0.30%	0.33%	0.57%	0.72%	0.74%	0.39%
6/18/2020	0.17%	0.45%	0.37%	0.19%	0.69%	0.25%	0.00%	0.34%
6/19/2020	0.65%	0.55%	0.40%	0.26%	0.70%	0.44%	0.21%	0.66%

Proportion of Visits with Coronavirus Symptoms by Age Group

Date	0-4 Years	5-17 Years	18-34 Years	35-49 Years	50-64 Years	≥ 65 Years
1/1/2020	14.01%	4.50%	1.68%	1.72%	0.90%	0.92%
1/2/2020	11.36%	4.05%	1.84%	1.12%	0.36%	0.91%
1/3/2020	11.79%	3.91%	1.59%	1.12%	0.63%	0.86%
1/4/2020	11.92%	4.28%	1.44%	1.15%	1.00%	0.52%
1/5/2020	9.89%	3.48%	1.39%	1.51%	0.87%	0.59%
1/6/2020	9.19%	2.88%	1.84%	1.27%	1.13%	0.79%

				, , ,		
1/7/2020	11.24%	3.08%	1.71%	1.23%	0.62%	0.39%
1/8/2020	10.12%	2.09%	1.18%	0.67%	0.67%	0.47%
1/9/2020	8.48%	2.06%	1.14%	0.88%	0.66%	0.31%
1/10/2020	9.17%	2.14%	1.04%	0.74%	0.48%	0.64%
1/11/2020	10.33%	3.94%	1.44%	0.84%	1.18%	0.80%
1/12/2020	9.36%	3.74%	1.48%	1.13%	1.42%	0.59%
1/13/2020	9.44%	4.22%	1.29%	0.85%	0.53%	0.52%
1/14/2020	9.72%	3.92%	1.28%	0.91%	0.53%	0.60%
1/15/2020	8.83%	3.61%	1.19%	0.88%	0.87%	0.33%
1/16/2020	10.33%	3.12%	0.95%	0.79%	0.66%	0.38%
1/17/2020	7.66%	3.82%	1.06%	0.59%	0.59%	0.53%
1/18/2020	8.69%	6.21%	0.73%	0.72%	0.76%	0.60%
1/19/2020	8.34%	5.05%	0.96%	0.96%	0.68%	0.38%
1/20/2020	9.37%	5.34%	1.14%	0.80%	0.73%	0.46%
1/21/2020	10.45%	4.32%	1.44%	0.75%	0.99%	0.54%
1/22/2020	8.02%	5.00%	1.15%	0.85%	0.67%	0.30%
1/23/2020	9.35%	4.76%	1.10%	0.61%	0.73%	0.43%
1/24/2020	8.26%	4.44%	0.93%	0.79%	0.61%	0.46%
1/25/2020	8.61%	6.13%	1.43%	1.14%	0.66%	0.60%
1/26/2020	11.41%	6.09%	1.73%	1.65%	1.02%	0.85%
1/27/2020	10.04%	6.42%	2.07%	1.35%	1.17%	0.73%
1/28/2020	9.29%	5.82%	1.33%	1.22%	0.95%	0.49%
1/29/2020	11.40%	5.68%	1.70%	1.28%	0.76%	0.54%
1/30/2020	12.19%	5.03%	1.62%	1.46%	1.37%	0.52%
1/31/2020	9.88%	4.76%	1.66%	1.13%	1.20%	0.53%
2/1/2020	12.89%	6.40%	1.64%	0.92%	1.03%	0.69%
2/2/2020	11.03%	6.73%	1.33%	0.85%	0.92%	0.59%
2/3/2020	10.13%	5.17%	1.53%	1.19%	0.72%	0.74%
2/4/2020	9.32%	5.63%	1.62%	1.42%	1.04%	0.86%
2/5/2020	7.86%	4.75%	1.42%	1.10%	1.41%	0.53%
2/6/2020	10.31%	5.39%	1.31%	1.03%	0.77%	0.47%
2/7/2020	9.66%	5.21%	1.27%	1.57%	1.28%	0.43%
2/8/2020	10.22%	4.35%	1.47%	1.68%	1.10%	0.68%
2/9/2020	10.27%	6.81%	1.74%	2.06%	1.67%	0.69%
2/10/2020	10.69%	5.43%	1.67%	1.30%	1.10%	0.40%
2/11/2020	10.23%	4.86%	1.94%	1.19%	0.92%	0.62%
2/12/2020	9.72%	4.65%	1.75%	1.51%	1.28%	0.82%
2/13/2020	9.33%	4.92%	1.64%	0.85%	0.66%	0.36%
2/14/2020	8.76%	4.97%	1.29%	1.18%	0.96%	0.61%
2/15/2020	12.41%	6.53%	1.29%	1.41%	1.05%	0.71%
2/16/2020	10.45%	5.78%	1.31%	1.64%	1.10%	0.68%
2/17/2020	9.52%	5.80%	1.98%	1.66%	1.13%	0.44%
2/18/2020	10.81%	5.36%	1.82%	1.60%	1.17%	0.41%

O/LL/LOLO			Coronavii	do Coronavirdo Cympic	7110	
2/19/2020	9.73%	5.21%	1.30%	1.11%	1.14%	0.70%
2/20/2020	9.45%	3.91%	1.17%	1.31%	0.81%	0.41%
2/21/2020	8.95%	4.01%	1.55%	1.51%	0.71%	0.59%
2/22/2020	9.18%	4.23%	1.63%	1.07%	1.23%	1.02%
2/23/2020	9.81%	4.60%	1.31%	2.14%	1.58%	0.84%
2/24/2020	9.31%	2.85%	1.71%	1.59%	1.13%	0.62%
2/25/2020	9.19%	3.74%	1.32%	1.15%	0.73%	0.51%
2/26/2020	7.97%	3.42%	1.24%	1.19%	1.16%	0.75%
2/27/2020	6.37%	2.77%	1.39%	1.56%	0.93%	0.82%
2/28/2020	9.53%	4.05%	1.27%	1.08%	1.60%	0.77%
2/29/2020	7.41%	4.19%	1.40%	1.00%	1.19%	0.78%
3/1/2020	8.85%	3.61%	1.40%	1.78%	1.05%	0.73%
3/2/2020	7.21%	3.49%	1.39%	1.30%	1.04%	0.60%
3/3/2020	8.45%	3.44%	1.46%	1.43%	1.29%	0.83%
3/4/2020	7.82%	3.17%	1.74%	1.44%	0.88%	0.97%
3/5/2020	7.43%	3.70%	1.42%	1.24%	0.98%	0.96%
3/6/2020	6.75%	2.84%	1.02%	1.36%	0.90%	0.81%
3/7/2020	7.04%	3.67%	1.07%	0.88%	1.16%	0.56%
3/8/2020	10.10%	4.51%	1.45%	1.71%	0.92%	0.96%
3/9/2020	9.26%	3.42%	1.46%	1.13%	0.94%	0.55%
3/10/2020	8.52%	3.40%	1.05%	1.67%	1.36%	0.75%
3/11/2020	8.21%	4.11%	2.39%	2.19%	1.44%	1.24%
3/12/2020	8.83%	6.37%	3.13%	3.36%	2.28%	1.53%
3/13/2020	13.11%	6.13%	3.48%	2.94%	3.28%	2.11%
3/14/2020	11.91%	7.56%	3.16%	3.86%	3.17%	2.40%
3/15/2020	10.47%	8.40%	3.18%	3.42%	3.58%	2.22%
3/16/2020	16.50%	10.78%	4.11%	4.81%	3.76%	2.22%
3/17/2020	12.75%	8.29%	4.38%	5.04%	3.46%	2.73%
3/18/2020	16.27%	6.62%	3.78%	4.40%	4.02%	3.85%
3/19/2020	15.13%	7.04%	3.62%	4.12%	4.71%	3.18%
3/20/2020	14.42%	5.85%	3.97%	4.98%	4.68%	3.24%
3/21/2020	14.11%	3.91%	2.24%	4.27%	4.11%	3.07%
3/22/2020	12.87%	5.34%	3.97%	5.05%	4.72%	3.86%
3/23/2020	12.12%	5.74%	4.47%	6.14%	6.15%	4.37%
3/24/2020	13.57%	6.17%	4.72%	6.07%	5.47%	5.02%
3/25/2020	14.94%	5.22%	4.31%	5.41%	5.94%	5.13%
3/26/2020	10.40%	4.66%	3.59%	5.01%	5.40%	4.68%
3/27/2020	12.31%	5.15%	4.33%	6.35%	4.99%	4.71%
3/28/2020	11.24%	3.57%	3.15%	3.57%	5.13%	4.98%
3/29/2020	12.64%	3.56%	2.70%	5.35%	6.37%	4.97%
3/30/2020	10.11%	3.35%	2.97%	5.57%	5.33%	4.68%
3/31/2020	8.80%	3.76%	3.49%	4.32%	5.61%	4.48%
4/1/2020	11.03%	4.63%	2.35%	4.92%	4.83%	4.18%

0/22/2020			Colonavii	rus Coronavirus Cympic	71110	
4/2/2020	7.58%	1.30%	2.65%	3.98%	5.03%	4.13%
4/3/2020	7.79%	1.13%	2.10%	5.43%	5.49%	3.98%
4/4/2020	6.59%	1.90%	2.63%	3.78%	4.52%	3.19%
4/5/2020	3.85%	2.67%	1.93%	3.49%	4.23%	3.15%
4/6/2020	7.17%	1.73%	2.33%	3.84%	4.45%	3.48%
4/7/2020	2.52%	0.96%	2.42%	4.00%	3.56%	3.62%
4/8/2020	5.06%	1.51%	2.55%	3.79%	3.01%	3.52%
4/9/2020	4.74%	4.55%	1.65%	3.10%	3.01%	3.08%
4/10/2020	2.92%	1.06%	1.57%	2.70%	3.31%	2.16%
4/11/2020	6.58%	2.93%	1.53%	2.68%	2.69%	2.16%
4/12/2020	2.28%	2.06%	1.79%	2.39%	2.61%	3.13%
4/13/2020	4.62%	2.57%	2.40%	2.68%	2.22%	2.27%
4/14/2020	2.95%	0.34%	1.72%	2.18%	3.43%	1.91%
4/15/2020	2.60%	2.49%	2.06%	2.23%	3.14%	1.78%
4/16/2020	1.55%	1.83%	1.77%	2.95%	1.99%	2.31%
4/17/2020	2.33%	1.25%	1.69%	2.74%	1.66%	1.73%
4/18/2020	2.66%	1.59%	1.53%	1.71%	1.88%	1.70%
4/19/2020	3.83%	2.06%	2.13%	1.66%	1.90%	1.39%
4/20/2020	2.83%	1.12%	1.59%	1.89%	1.84%	1.16%
4/21/2020	1.63%	2.01%	0.86%	3.22%	1.54%	1.16%
4/22/2020	2.59%	0.88%	1.27%	1.23%	1.96%	1.48%
4/23/2020	3.77%	0.77%	1.26%	1.39%	1.54%	1.87%
4/24/2020	3.27%	1.06%	1.33%	1.54%	1.57%	2.04%
4/25/2020	2.17%	0.89%	0.86%	1.38%	1.27%	1.45%
4/26/2020	3.79%	1.47%	1.54%	0.78%	1.51%	1.01%
4/27/2020	2.93%	0.67%	1.28%	1.27%	1.51%	1.76%
4/28/2020	5.30%	0.92%	0.73%	1.47%	1.35%	1.43%
4/29/2020	2.87%	1.60%	1.00%	1.39%	1.44%	1.09%
4/30/2020	1.96%	1.28%	1.04%	1.15%	0.81%	1.06%
5/1/2020	4.43%	1.68%	1.08%	0.88%	0.96%	0.87%
5/2/2020	2.67%	0.88%	0.82%	1.32%	1.24%	1.21%
5/3/2020	1.25%	0.00%	0.57%	1.77%	1.58%	1.26%
5/4/2020	1.27%	0.58%	0.64%	1.41%	1.48%	1.00%
5/5/2020	2.01%	1.35%	0.80%	0.98%	1.05%	0.94%
5/6/2020	2.52%	0.21%	0.64%	0.81%	1.05%	1.25%
5/7/2020	2.22%	0.82%	0.66%	0.95%	0.77%	0.85%
5/8/2020	1.57%	1.10%	0.76%	1.09%	1.23%	0.61%
5/9/2020	2.65%	0.60%	0.74%	0.57%	1.01%	0.92%
5/10/2020	2.02%	1.44%	0.71%	1.32%	1.25%	1.08%
5/11/2020	2.33%	0.76%	0.83%	0.91%	1.15%	0.95%
5/12/2020	1.25%	0.41%	0.85%	1.32%	0.76%	0.96%
5/13/2020	1.86%	0.89%	0.67%	0.76%	0.68%	1.03%
5/14/2020	1.81%	1.67%	0.72%	0.39%	1.15%	0.82%

0/22/2020			Coronavii	us - Coronavirus Sympic	oms	
5/15/2020	2.27%	0.33%	0.51%	0.53%	0.91%	0.48%
5/16/2020	1.09%	1.01%	0.61%	0.71%	0.84%	1.10%
5/17/2020	2.01%	0.77%	0.92%	0.82%	1.06%	1.25%
5/18/2020	1.69%	0.19%	0.52%	0.72%	0.89%	0.71%
5/19/2020	1.85%	0.71%	0.79%	1.19%	0.64%	0.87%
5/20/2020	0.57%	0.51%	0.49%	0.83%	0.61%	0.69%
5/21/2020	1.06%	1.06%	0.53%	0.76%	0.72%	0.73%
5/22/2020	0.97%	0.30%	0.48%	0.78%	0.71%	0.69%
5/23/2020	1.54%	0.53%	0.33%	0.34%	0.74%	1.09%
5/24/2020	1.21%	0.14%	0.74%	0.61%	0.53%	0.53%
5/25/2020	1.55%	0.14%	0.39%	0.55%	0.90%	0.63%
5/26/2020	1.27%	0.14%	0.31%	0.77%	0.75%	0.38%
5/27/2020	0.74%	0.59%	0.52%	0.53%	0.60%	0.68%
5/28/2020	0.93%	0.28%	0.81%	0.43%	0.69%	0.78%
5/29/2020	1.83%	0.42%	0.39%	0.40%	0.35%	0.43%
5/30/2020	1.08%	0.43%	0.20%	0.28%	0.48%	0.82%
5/31/2020	1.19%	0.14%	0.28%	0.40%	0.36%	0.76%
6/1/2020	1.00%	0.14%	0.64%	0.24%	0.26%	0.36%
6/2/2020	2.94%	0.26%	0.59%	0.36%	0.66%	0.61%
6/3/2020	1.53%	0.55%	0.32%	0.40%	0.63%	0.37%
6/4/2020	0.96%	0.79%	0.42%	0.48%	0.46%	0.51%
6/5/2020	0.68%	0.53%	0.58%	0.34%	0.43%	0.45%
6/6/2020	0.61%	0.89%	0.34%	0.38%	0.35%	0.49%
6/7/2020	1.26%	0.00%	0.21%	0.27%	0.62%	0.32%
6/8/2020	0.62%	0.24%	0.39%	0.43%	0.46%	0.55%
6/9/2020	1.43%	0.00%	0.26%	0.47%	0.65%	0.68%
6/10/2020	1.13%	0.67%	0.13%	0.24%	0.43%	0.37%
6/11/2020	0.50%	0.37%	0.31%	0.42%	0.37%	0.60%
6/12/2020	0.23%	0.25%	0.48%	0.86%	0.48%	0.48%
6/13/2020	0.81%	0.65%	0.50%	0.21%	0.37%	0.49%
6/14/2020	1.24%	0.35%	0.42%	0.52%	0.30%	0.58%
6/15/2020	0.95%	0.24%	0.38%	0.56%	0.39%	0.45%
6/16/2020	1.06%	0.35%	0.41%	0.27%	0.42%	0.46%
6/17/2020	0.49%	0.12%	0.30%	0.28%	0.47%	0.81%
6/18/2020	1.05%	0.48%	0.25%	0.18%	0.34%	0.35%
6/19/2020	1.25%	0.35%	0.51%	0.52%	0.28%	0.46%

Proportion of Visits with Coronavirus Symptoms

Date	Michigan
1/1/2020	3.22%
1/2/2020	2.36%
1/3/2020	2.26%

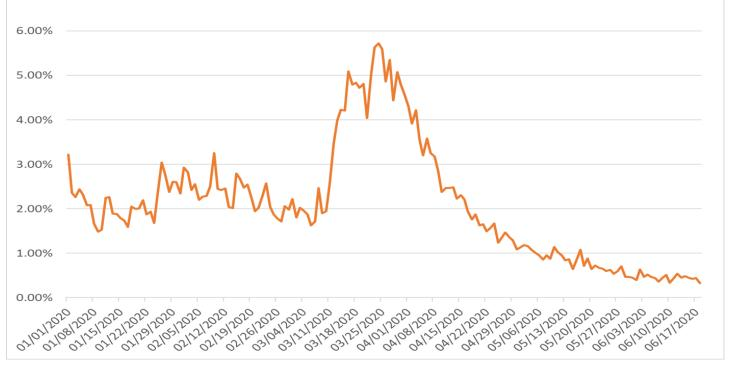
	· · · · · · · · · · · · · · · · · · ·
1/4/2020	2.44%
1/5/2020	2.32%
1/6/2020	2.08%
1/7/2020	2.09%
1/8/2020	1.66%
1/9/2020	1.49%
1/10/2020	1.53%
1/11/2020	2.25%
1/12/2020	2.26%
1/13/2020	1.89%
1/14/2020	1.88%
1/15/2020	1.79%
1/16/2020	1.74%
1/17/2020	1.59%
1/18/2020	2.05%
1/19/2020	1.99%
1/20/2020	2.01%
1/21/2020	2.19%
1/22/2020	1.87%
1/23/2020	1.93%
1/24/2020	1.68%
1/25/2020	2.34%
1/26/2020	3.04%
1/27/2020	2.77%
1/28/2020	2.38%
1/29/2020	2.60%
1/30/2020	2.60%
1/31/2020	2.35%
2/1/2020	2.92%
2/2/2020	2.82%
2/3/2020	2.42%
2/4/2020	2.55%
2/5/2020	2.20%
2/6/2020	2.27%
2/7/2020	2.29%
2/8/2020	2.50%
2/9/2020	3.25%
2/10/2020	2.45%
2/11/2020	2.42%
2/12/2020	2.46%
2/13/2020	2.04%
2/14/2020	2.01%
2/15/2020	2.79%

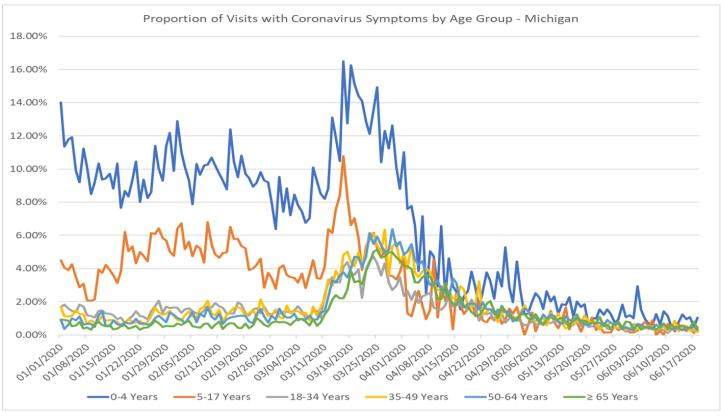
<u> </u>	• •
 2/16/2020	2.68%
2/17/2020	2.47%
2/18/2020	2.54%
 2/19/2020	2.24%
2/20/2020	1.95%
 2/21/2020	2.03%
2/22/2020	2.29%
2/23/2020	2.57%
2/24/2020	2.04%
2/25/2020	1.87%
2/26/2020	1.78%
2/27/2020	1.72%
2/28/2020	2.06%
2/29/2020	1.98%
 3/1/2020	2.22%
3/2/2020	1.81%
3/3/2020	2.02%
 3/4/2020	1.97%
 3/5/2020	1.87%
 3/6/2020	1.62%
 3/7/2020	1.72%
3/8/2020	2.47%
3/9/2020	1.90%
3/10/2020	1.94%
3/11/2020	2.56%
3/12/2020	3.47%
3/13/2020	3.99%
3/14/2020	4.22%
3/15/2020	4.20%
3/16/2020	5.09%
3/17/2020	4.79%
3/18/2020	4.83%
3/19/2020	4.72%
3/20/2020	4.81%
 3/21/2020	4.04%
 3/22/2020	5.01%
 3/23/2020	5.63%
 3/24/2020	5.72%
 3/25/2020	5.58%
 3/26/2020	4.86%
 3/27/2020	5.35%
 3/28/2020	4.44%
3/29/2020	5.07%

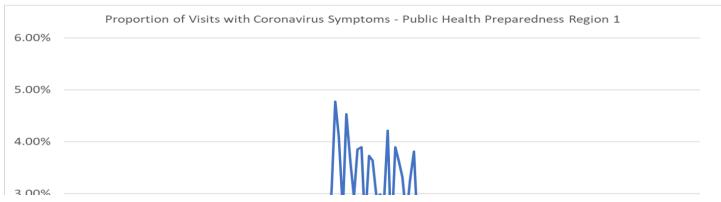
O/22/2020	Coronavirus Cympionis
3/30/2020	4.79%
3/31/2020	4.58%
4/1/2020	4.31%
4/2/2020	3.92%
4/3/2020	4.22%
4/4/2020	3.56%
4/5/2020	3.20%
4/6/2020	3.58%
4/7/2020	3.25%
4/8/2020	3.17%
4/9/2020	2.85%
4/10/2020	2.38%
4/11/2020	2.46%
4/12/2020	2.46%
4/13/2020	2.49%
4/14/2020	2.23%
4/15/2020	2.31%
4/16/2020	2.21%
4/17/2020	1.94%
4/18/2020	1.76%
4/19/2020	1.87%
4/20/2020	1.63%
4/21/2020	1.66%
4/22/2020	1.49%
4/23/2020	1.58%
4/24/2020	1.67%
4/25/2020	1.24%
4/26/2020	1.35%
4/27/2020	1.47%
4/28/2020	1.37%
4/29/2020	1.29%
4/30/2020	1.08%
5/1/2020	1.13%
5/2/2020	1.18%
5/3/2020	1.16%
5/4/2020	1.08%
5/5/2020	1.01%
5/6/2020	0.96%
5/7/2020	0.86%
5/8/2020	0.95%
5/9/2020	0.88%
5/10/2020	1.14%
5/11/2020	1.02%

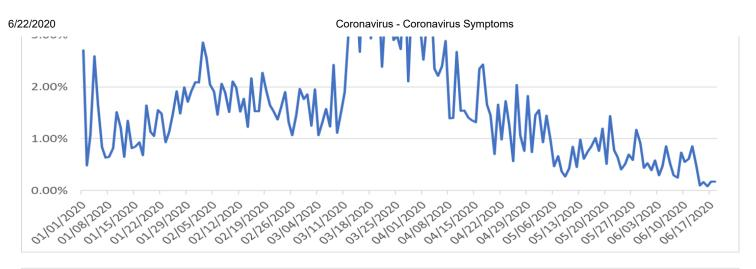
0,22,2020	0010110111	
	5/12/2020	0.95%
	5/13/2020	0.84%
	5/14/2020	0.86%
	5/15/2020	0.65%
	5/16/2020	0.84%
	5/17/2020	1.08%
	5/18/2020	0.72%
	5/19/2020	0.89%
	5/20/2020	0.64%
	5/21/2020	0.73%
	5/22/2020	0.67%
	5/23/2020	0.66%
	5/24/2020	0.60%
	5/25/2020	0.62%
	5/26/2020	0.54%
	5/27/2020	0.60%
	5/28/2020	0.71%
	5/29/2020	0.46%
	5/30/2020	0.47%
	5/31/2020	0.45%
	6/1/2020	0.40%
	6/2/2020	0.64%
	6/3/2020	0.47%
	6/4/2020	0.52%
	6/5/2020	0.47%
	6/6/2020	0.44%
	6/7/2020	0.36%
	6/8/2020	0.45%
	6/9/2020	0.51%
	6/10/2020	0.34%
	6/11/2020	0.44%
	6/12/2020	0.54%
	6/13/2020	0.45%
	6/14/2020	0.48%
	6/15/2020	0.45%
	6/16/2020	0.42%
	6/17/2020	0.44%
	6/18/2020	0.34%
	6/19/2020	0.47%

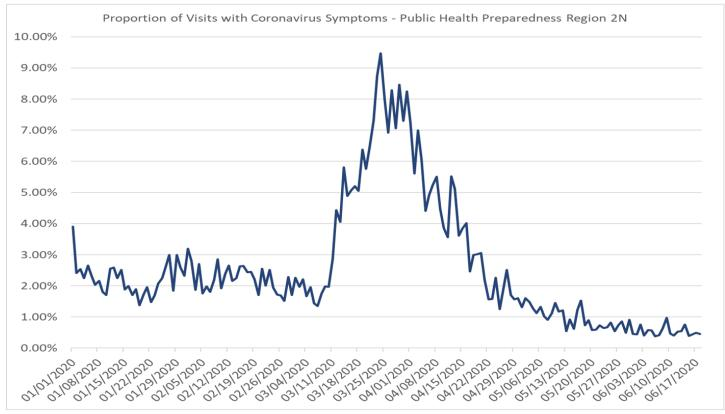
Proportion of Visits with Coronavirus Symptoms - Michigan	Proportion	of Visits	with	Coronavirus	Symptoms	- Michigan
---	------------	-----------	------	-------------	----------	------------

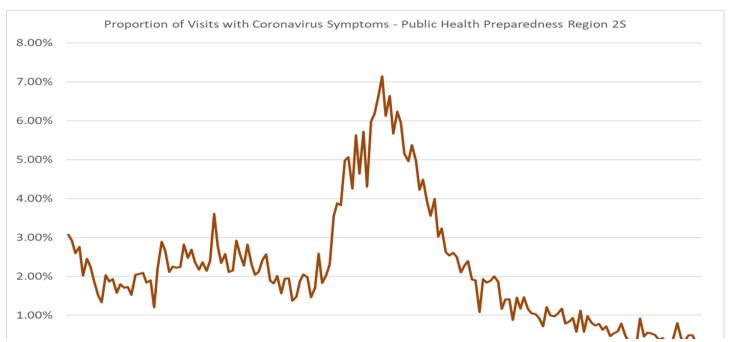




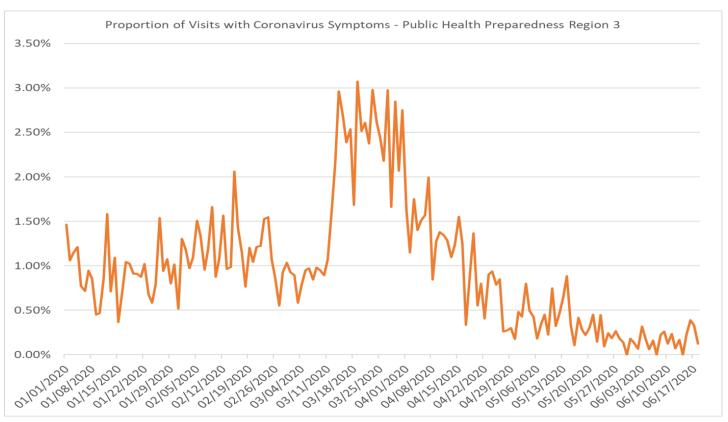


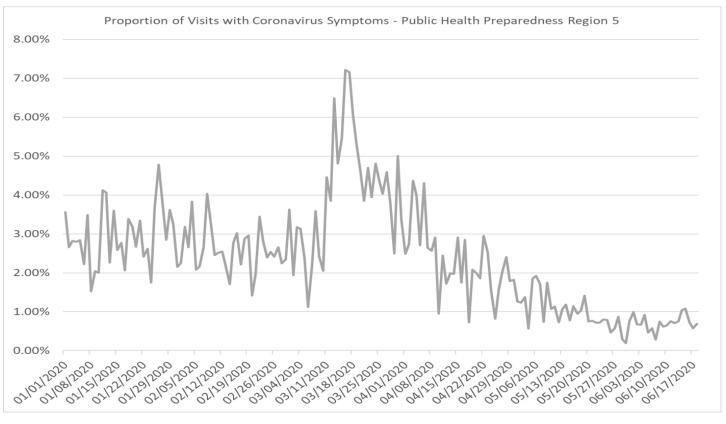




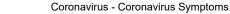




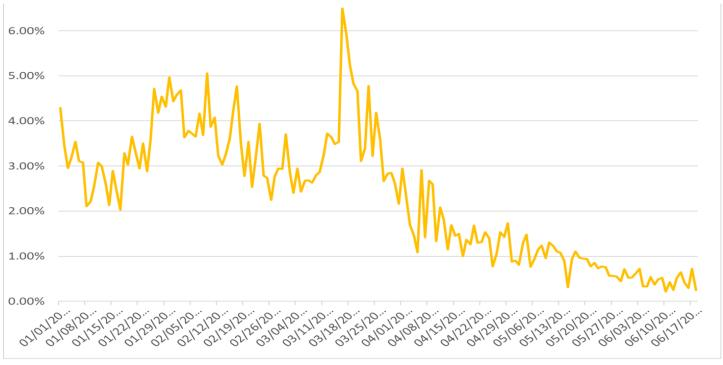


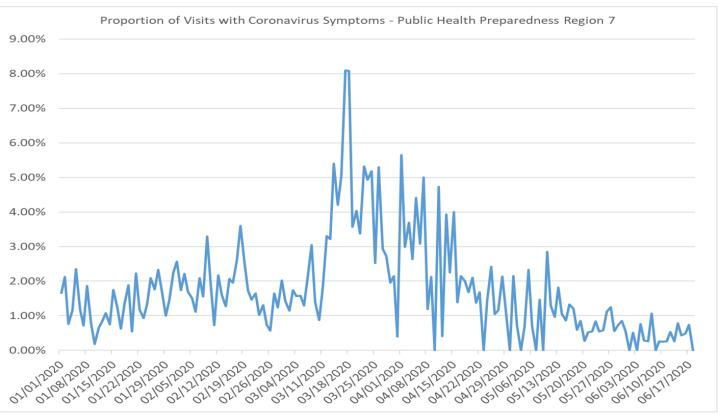


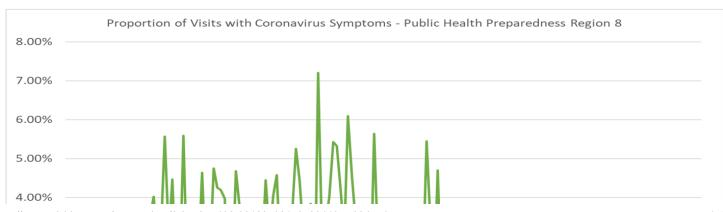
Proportion of Visits with Coronavirus Symptoms - Public Health Preparedness Region 6
7.00%



6/22/2020









MICHIGAN.GOV HOME ADA MICHIGAN NEWS POLICIES

COPYRIGHT 2020 STATE OF MICHIGAN